













## 500 KVA

3 PHASE 50Hz

GENERATING SET MODEL JP-500			
Output Ratings	Prime	Standby	
380-415 V, 3 ph, 50 Hz, 1500 rpm	500 KVA	550 KVA	
	400 KW	440 KW	
380-415 V, 3 ph, 60 Hz, 1800 rpm	500 KVA	563 KVA	

400 KW

## **ENGINE/ TECHNICAL DATA**

Frequency and Engine Speed

Tel

Fax

Ratings at 0.8 Power Factor

60Hz & 1800rpm

450 KW

Engine Make	Perkins	
Engine Model	2506A-E15TAG2	
Governing Type	Electronic	
Number of Cylinders	6	
Cylinder Arrangement	Vertical in line	
Bore and Stroke mm	137 X 171	
Displacement/ Cubic Capacity litres	15.2	
Induction System	ystem Turbocharged, air to air charge cooled	
Cycle	4 stroke	
Combustion System	Direct Injection	
Compression Ratio	16:1	

Gross Engine Power kW(hp)	451(605)	495(664)
Fuel Consumption @50% load L/hr @75% load L/hr @100% load L/hr	50 72 95	52 78 102
Total Lubrication System Capacity litres	62	62
Total Coolant Capacity (inc. radiator) litres	58	58
Exhaust Temperature: °C	500	550

Image is for Illustrative purpose only





50Hz & 1500rpm

60Hz

**500 KVA 3 PHASE** 

### **ALTERNATOR DATA**

Make	UPS/ Leroy Somer	
Model	UPS354D/LSA (TAL) 47 C	
No. of Bearings 1		
Insulation clas	s H	
Wires	6/12	
Ingress Protec	tion IP23	
Excitation Syst	tem Shunt	
Winding Pitch	2/3	

Overspeed	2250 mn <sup>-1</sup>
Voltage Regulation (steady)	±1%

## **CONTROL PANEL**

	Make	DeepSea
ſ	Model	7000 Series

The DSE 7000 series is an Auto Start Control Module for single genset applications. It includes a backlit LCD display which clearly shows the status of the engine all the times. This module can either be programmed using the front panel or by using the DSE configuration suite PC software.

## Metering and Alarm Indications:

- Generator frequency
- Underspeed, Overspeed
- Generator volts (L-L-L-N)
- Generator current
- Engine oil pressure
- Engine coolant temperature
  - Hours run counter
- Battery volts
  - Fail to start/stop
- Emergency stop
- Failed to reach loading voltage/frequency
- Charge fail
- Low DC Voltage
  - CAN diagnostics and CAN fail/error

: +971 6 741 0802, M +971 5 2641 4219 : +971 6 740 8056

PO BOX: 3794, Ajman, UAE

E-mail: info@jimenpower.com Web: www.jimenpower.com

## STANDARD SPECIFICATIONS

**500 KVA** 

3 PHASE 50Hz

#### 1. ENGINE

Perkins four stroke heavy duty high performance industrial type diesel engine

#### 2. ENGINE FILTRATION SYSTEM

- · Cartridge type dry air filter.
- Two cartridge type fuel filter.
- Full flow lube oil filter. All filters have replaceable elements.

#### 3. COOLING RADIATOR

Radiator and cooling fan, complete with safety guards designed to cool the engine at high ambient temperatures (consult your dealer for de-ration factors)

#### 4. EXHAUST SYSTEM

Exhaust gas flow Maximum allowable back pressure 31..3 (m3/min) 18.0 (kPa)

## 5. CIRCUIT BREAKER TYPE

3 pole MCCB. (4 pole is optional)

#### 6. FUEL SYSTEM

The baseframe design is incorporated with an integral fuel tank with a capacity of approx.. 8 hours running at Full load. The tank is supplied complete with fill cap breather, fuel feed and return lines to the Engine and the drain plug

#### 7. ALTERNATOR

#### 7.1 INSULATION SYSTEM

- The insulation system is Class H.
- All windings are impregnated in either a triple dip thermoset-Ting liquid, oil and acid resisting polyester varnish or vacuum pressure impregnated with a special
- Heavy coat of antitracking varnish additional protection Against moisture or condensation.

#### 7.2 AUTOMATIC VOLTAGE REGULATOR (AVR)

The fully sealed Automatic Voltage Regulator maintains

The Voltage Regulation at ±1%. Nominal adjustment by means of a trim pot incorporated on the AVR.

### 8. MOUNTING ARRANGEMENT

#### 8.1 COUPLING

The Engine and Alternator are directly coupled by means of an SAE flange. The Engine flywheel is flexibly coupled to the Alternator rotor.

#### **8.2 ANTI-VIBRATION MOUNTING PADS**

Anti-Vibration pads are affixed between Engine/Alternator feet and the Baseframe thus ensuring complete vibration isolation of the rotating assembly.

#### 8.3 SAFETY GUARDS

The Fan & Fan Drive along with the battery Charging Alternator are Safety Guard protected for personnel

# 60Hz

**500 KVA** 

**3 PHASE** 

## 9. FACTORY TEST

- The Generating set is load tested before dispatch
- · All protective devise control functions and site load conditions are simulated. The generator and its systems are checked before dispatch.

#### 10. EQUIPMENT FINISHING

All mild steel components are fully degreased and painted with powder coated paint to ensure maximum scuff resistance and

#### 11. DOCUMENTATION

Operation & Maintenance manual, Circuit wiring diagrams and Commissioning/ Fault Finding instruction leaflets are accompanied with the Generator.

#### 12. QUALITY STANDARDS

The equipment meets the following standards, BS4999, BS5000, BS5514 IEC 60034, VDE0530, NEMA MG 1.22 and ISO 8528

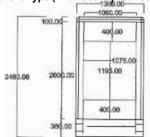
#### 13. WARRANTY

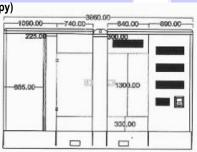
All of the Generating sets are covered under a warranty policy For a period of 12 months or 1000 working hours. Warranty of the equipment is in line with manufacturers warranty terms & conditions. (check warranty statement for more details, as it may vary for different countries.)

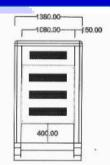
In line with the continuous product development, we reserve The right to change specifications without notice.

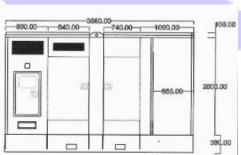
#### STANDARD GENERATOR DIMENSION AND WEIGHT

### Silent Type ( with Soundproof Canopy)

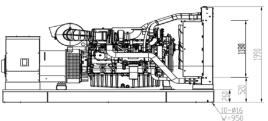


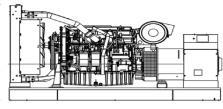


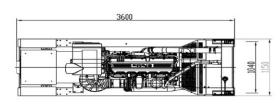




## Open Type ( without Soundproof Canopy)







: +971 6 741 0802. M +971 5 2641 4219 : +971 6 740 8056 Fax

PO BOX: 3794, Ajman, UAE

E-mail: info@jimenpower.com Web: www.jimenpower.com