



GENERATING SET MODEL JP-600

Output Ratings	Prime	Standby
380-415 V, 3 ph, 50 Hz, 1500 rpm	600 KVA	660 KVA
	480 KW	528 KW
380-415 V, 3 ph, 60 Hz, 1800 rpm	625 KVA	687 KVA
	500 KW	 550 KW

ENGINE/ TECHNICAL DATA

Compression Ratio

Frequency and Engine Speed

Tel

Fax

Ratings at 0.8 Power Factor

Engine Make	Perkins
Engine Model	2806A-E18TAG1
Governing Type	Electronic
Number of Cylinders	6
Cylinder Arrangement	Vertical in line
Bore and Stroke mm	145 X 183
Displacement/ Cubic Capacity litres	18.1
Induction System	Turbocharged, air to air charge cooled
Cycle	4 stroke
Combustion System	Direct Injection

Gross Engine Power kW(hp)	584(783)	628(842)
Fuel Consumption @50% load L/hr @75% load L/hr @100% load L/hr	61 90 123	66 95 127
Total Lubrication System Capacity litres	62	62
Total Coolant Capacity (inc. radiator) litres	61	61
Exhaust Temperature: °C	555	555

Image is for Illustrative purpose only





14.5:1

60Hz & 1800rpm

50Hz & 1500rpm

60Hz

625 KVA

3 PHASE

ALTERNATOR DATA

mecc alte

Make	UPS/ Leroy Somer
Model	UPS354E/LSA (TAL) 47.2
No. of Bearing	s 1
Insulation clas	s H
Wires	6/12
Ingress Protect	tion IP23
Excitation Syst	em Shunt
Winding Pitch	2/3

	Overspeed		2250 mn ⁻¹	
П		_	 	

Voltage Regulation (steady) ±1%

CONTROL PANEL

Make	DeepSea
Model	7000 Series

The **DSE 7000** *series* is an Auto Start Control Module for single genset applications. It includes a backlit LCD display which clearly shows the status of the engine all the times. This module can either be programmed using the front panel or by using the DSE configuration suite PC software.

Metering and Alarm Indications:

- Generator frequency
- Underspeed, Overspeed
- Generator volts (L-L-L-N)
- Generator current
- Engine oil pressure
- Engine coolant temperature
 - Hours run counter
- Battery volts
 - Fail to start/stop
- Emergency stop
- Failed to reach loading voltage/frequency
- Charge fail
- Low DC Voltage
 - CAN diagnostics and CAN fail/error

: +971 6 741 0802, M +971 5 2641 4219 : +971 6 740 8056 PO BOX: 3794, Ajman, UAE

E-mail: info@jimenpower.com Web: www.jimenpower.com

STANDARD SPECIFICATIONS

600 KVA

3 PHASE 50Hz

1. ENGINE

Perkins four stroke heavy duty high performance industrial type diesel engine

2. ENGINE FILTRATION SYSTEM

- · Cartridge type dry air filter.
- Two cartridge type fuel filter.
- Full flow lube oil filter. All filters have replaceable elements.

3. COOLING RADIATOR

Radiator and cooling fan, complete with safety guards designed to cool the engine at high ambient temperatures (consult your dealer for de-ration factors)

4. EXHAUST SYSTEM

Exhaust gas flow Maximum allowable back pressure 31..3 (m3/min) 18.0 (kPa)

5. CIRCUIT BREAKER TYPE

3 pole MCCB. (4 pole is optional)

6. FUEL SYSTEM

The baseframe design is incorporated with an integral fuel tank with a capacity of approx.. 8 hours running at Full load. The tank is supplied complete with fill cap breather, fuel feed and return lines to the Engine and the drain plug

7. ALTERNATOR

7.1 INSULATION SYSTEM

- The insulation system is Class H.
- All windings are impregnated in either a triple dip thermoset-Ting liquid, oil and acid resisting polyester varnish or vacuum pressure impregnated with a special
- Heavy coat of antitracking varnish additional protection Against moisture or condensation.

7.2 AUTOMATIC VOLTAGE REGULATOR (AVR)

The fully sealed Automatic Voltage Regulator maintains

The Voltage Regulation at ±1%. Nominal adjustment by means of a trim pot incorporated on the AVR.

8. MOUNTING ARRANGEMENT

8.1 COUPLING

The Engine and Alternator are directly coupled by means of an SAE flange. The Engine flywheel is flexibly coupled to the Alternator rotor.

8.2 ANTI-VIBRATION MOUNTING PADS

Anti-Vibration pads are affixed between Engine/Alternator feet and the Baseframe thus ensuring complete vibration isolation of the rotating assembly.

8.3 SAFETY GUARDS

The Fan & Fan Drive along with the battery Charging Alternator are Safety Guard protected for personnel

60Hz

625 KVA 3 PHASE

9. FACTORY TEST

- The Generating set is load tested before dispatch
- · All protective devise control functions and site load conditions are simulated. The generator and its systems are checked before dispatch.

10. EQUIPMENT FINISHING

All mild steel components are fully degreased and painted with powder coated paint to ensure maximum scuff resistance and

11. DOCUMENTATION

Operation & Maintenance manual, Circuit wiring diagrams and Commissioning/ Fault Finding instruction leaflets are accompanied with the Generator.

12. QUALITY STANDARDS

The equipment meets the following standards, BS4999, BS5000, BS5514 IEC 60034, VDE0530, NEMA MG 1.22 and ISO 8528

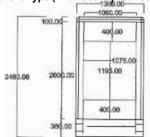
13. WARRANTY

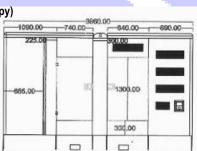
All of the Generating sets are covered under a warranty policy For a period of 12 months or 1000 working hours. Warranty of the equipment is in line with manufacturers warranty terms & conditions. (check warranty statement for more details, as it may vary for different countries.)


In line with the continuous product development, we reserve The right to change specifications without notice.

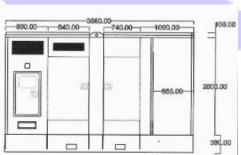
STANDARD GENERATOR DIMENSION AND WEIGHT

Silent Type (with Soundproof Canopy)

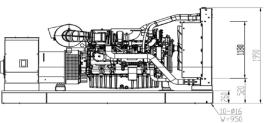


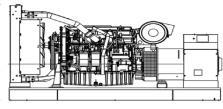







Open Type (without Soundproof Canopy)







: +971 6 741 0802. M +971 5 2641 4219 : +971 6 740 8056 Fax

PO BOX: 3794, Ajman, UAE E-mail: info@jimenpower.com Web: www.jimenpower.com